

MSU is an affirmativeaction, equal-opportunity employer. Michigan State **University Extension** programs and materials are open to all without regard to race, color, national origin, sex, gender, gender identity, religion, age, height, weight, disability, political beliefs, sexual orientation, marital status, family status or veteran status.



n accordance with Federal law and U.S. Department of Agriculture (USDA) civil rights regulations and policies, this institution is prohibited from discriminating on the basis of race, color, national origin, sex, age, disability, and reprisal or retaliation for prior civil rights activity. (Not all prohibited bases apply to all programs.)

Program information may be made available in languages other than English. Persons with disabilities who require alternative means of communication for program information (e.g., Braille, large print, audiotape, and American Sign Language) should contact the responsible State or local Agency that administers the program or USDA's TARGET Center at (202) 720-2600 (voice and TTY) or contact USDA through the Federal Relay Service at (800) 877-83339.

To file a program discrimination complaint, a complainant should complete a Form AD-3027, USDA Program Discrimination Complaint Form, which can be obtained online, at www.usda.gov/sites/default/files/documents/usda-program-discrimination-complaint-form.pdf. from any USDA office, by calling (866) 632-9992, or by writing a letter addressed to USDA. The letter must contain the complainant's name, address, telephone number, and a written description of the alleged discriminatory action in sufficient detail to inform the Assistant Secretary for Civil Rights (ASCR) about the nature and date of an alleged civil rights violation. The completed AD-3027 form or letter must be submitted to USDA by

mail

U.S. Department of Agriculture Office of the Assistant Secretary for Civil Rights 1400 Independence Avenue, SW Washington, D.C. 20250-9410; or

fax:

(833) 256-1665 or (202) 690-7442;

email

program.intake@usda.gov.

This institution is an equal opportunity provider.

onforme a la ley federal y las políticas y regulaciones de derechos civiles del Departamento de Agricultura de los Estados Unidos (USDA), esta institución tiene prohibido discriminar por motivos de raza, color, origen nacional, sexo, edad, discapacidad, venganza o represalía por actividades realizadas en el pasado relacionadas con los derechos civiles (no todos los principios de prohibición aplican a todos los programas).

La información del programa puede estar disponible en otros idiomas además del inglés. Las personas con discapacidades que requieran medios de comunicación alternativos para obtener información sobre el programa (por ejemplo, Braille, letra agrandada, grabación de audio y lenguaje de señas americano) deben comunicarse con la agencia estatal o local responsable que administra el programa o con el TARGET Center del USDA al (202) 720-2800 (voz y TTY) o comunicarse con el USDA a través del Servicio Federal de Transmisión de Información al (800) 877-8339

Para presentar una queja por discriminación en el programa, el reclamante debe completar un formulario AD-3027, Formulario de queja por discriminación del programa del USDA, que se puede obtener en línea, en

www. usda_qov/sites/default/files/documents/usda-programdiscrimination-complaint-form.pdf, en cualquier oficina del USDA, Ilamando al (866) 632-9992, o escribiendo una carta dirigida al USDA. La carta debe contener el nombre, la dirección y el número de teléfono del reclamante, y una descripción escrita de la supuesta acción

discriminatoria con suficiente detalle para informar al Subsecretario de Derechos Civiles (ASCR, por sus siglas en inglés) sobre la naturaleza y la fecha de la presunta violación de los derechos civiles. La carta o el formulario AD-3027 completado debe enviarse al USDA por medio de:

correo postal:

U.S. Department of Agriculture Office of the Assistant Secretary for Civil Rights 1400 Independence Avenue, SW Washington, D.C. 20250-9410; of

fav.

(833) 256-1665 o' (202) 690-7442;

correo electrónico: program.intake@usda.gov

Esta institución ofrece igualdad de oportunidades.

Afiche complementario al Formulario AD-475-A / Revisado Septiembre 2019



A GUIDE TO MONEY MANAGEMENT

Session 11 Understanding Credit

Facilitator Name & Position Agency Name



Extension

Copyright 2022 Michigan State University. Michigan State University is an affirmative action/equal opportunity employer

Our Mission



Helping people to improve their lives through an educational process that applies knowledge to critical issues, needs and opportunities.



MSU Extension





















www.mimoneyhealth.org





Reminders

GET READY, GET SET, GET GOING.

- Sign in each week
- Attend all classes to receive a certificate of completion





Ground Rules

Is there anything you wish to add?

GET READY, GET SET, GET GOING.

Participate and contribute.

Be respectful.

Be responsible.

Be open.

Be flexible.

Help us stay on time.


Have fun.

Keep the end in mind.

Turn off cell phones.



Handouts



Money Management Sessions

- ➤ Week 1 What's My Future
- ➤ Week 2 Making Good Money Decisions
- ➤ Week 3 Organizing and Keeping Records
- ➤ Week 4 Planning to Save
- ➤ Week 5 Saving for the Future
- ➤ Week 6 Making a Spending Plan
- ➤ Week 7 Managing a Spending Plan



Money Management Sessions

- ➤ Week 8 Protecting My Money
- ➤ Week 9 Income and Taxes
- ➤ Week 10 Paying Bills
- > Week 11 − Understanding Your Credit
- ➤ Week 12 Controlling Debt



My Plan Check-in

Ways to pay bills Bank or Credit Union Accounts



Session 11 Objectives

- Obtain a free copy of their credit report.
- List three ways to build their credit score.
- Describe at least three ways to borrow money.
- Demonstrate how much they can afford to pay for credit each month.

What is Credit?

Buying something or using a service now by promising to pay for it later.







Activity 1 Credit Myths and Facts

Take this true and false quiz to see how much you know about credit.

Credit Myths and Facts



Take this true and false quiz to see how much you know about credit. Place a check mark under the true or false answer you feel is correct for each statement.

STATEMENT	TRUE	FALSE
Credit reporting agencies approve or reject a person's request for credit.		
Information in a credit report only affects a person's finances.		
3. My credit score will not be lower if I view my credit reports.		





<u>This Photo</u> by Unknown Author is licensed under CC BY-SA



Credit Report

A credit report is a record of how you have paid your debts. It tells lenders:

- Who you are.
- How much debt you have.
- Whether you have made payments on time.
- Whether there is negative information about you in public records.







Credit Reporting

Equifax

Experian

TransUnion



Activity 2 Free Credit Report

How to get a copy of your credit report

- www.annualcreditreport.com
- 1-877-322-8228

Annual Credit Report Request Service
 PO Box 105281
 Atlanta, GA. 30348-5281







Information on Report

- Identifying info
- Credit history
- Inquiries from creditors and other authorized parties
- Public record information





Credit Report Use

Information in your credit report may determine whether you will:

- Get a loan or other form of credit.
- Get a job.
- Rent an apartment.
- Get insurance.



Activity 3 Review Your Credit Report



Monitor and find errors by **Reviewing** your credit reports regularly

- 1. Make a copy of this tool, one for each of the three nationwide credit reporting companies.
- 2. Use the checklist to review the five sections of each of your credit reports.
- 3. Write down any questions you have or incorrect information you need to dispute.

Name of credit reporting company:

SECTION	IS THIS INFORMATION CORRECT?	QUESTIONS OR ERRORS
Header and Identity Information	My name (including spelling)	
	My Social Security number	
	My current telephone number	
	My current address	
	My previous addresses	

What is a credit score?

• A number that predicts how much of a credit risk you will be

• Calculated based on information in your credit report

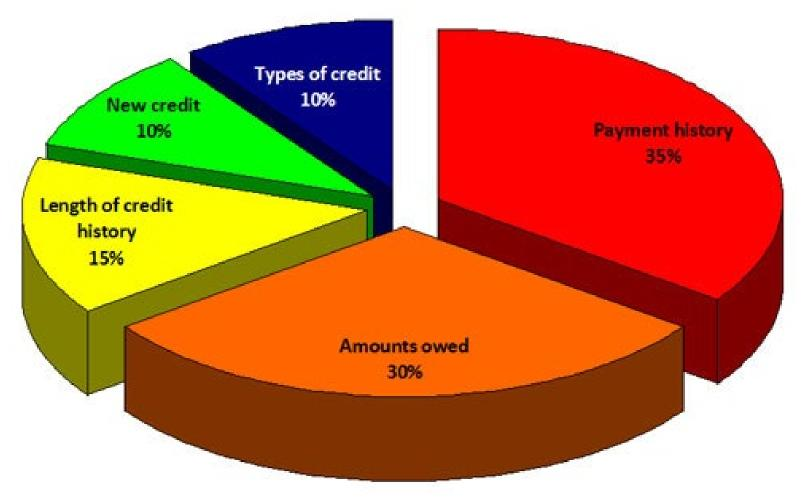
850



FICO Score

FICO Score Range	FICO Score Definition
750 +	Excellent
720 – 750	Very Good
660 - 720	Good
620 - 660	Fair
Below 620	Could Be Better

Credit Score Calculations







Credit Score Effect on Borrowing

- Higher credit score = Lower interest rate
 - Save money over time

- Lower credit score = Higher interest rate
 - Pay more over time



This Photo by Unknown Author is licensed under CC BY-SA



How to maintain a good credit score

Payment History Amount of Outstanding Debt

Length of Credit History

Applications for New Credit

Number and Type of Credit Accounts

Other Considerations



Making the Minimum Payment

You will pay more for your purchases over an extended period of time if you only make the minimum payment.



Activity 5 Other Credit Sources

Auto Title Loan Bounce Protection Loan

Pawnshop Loan

Payday Loan

Refund Anticipation Loan

Rent-to-Own



If I am short on cash...

What can I do:





Activity 6 Getting and Keeping Good Credit

List 3 actions that will hurt a credit score.


List 3 actions that will help a credit score.



Discussion Questions



Ready for Change? GET READY, GET SET, GET GOING.





Make a plan for **Putting goals** into action

- 1. Pick a SMART goal that you want to achieve and break it up into steps.
- 2. Write down each step, the resources you'll need to achieve it, and the due date for completing it.
- Pick a friend or family member to tell about your goal and check in with them on a regular basis. This will help you keep yourself accountable.

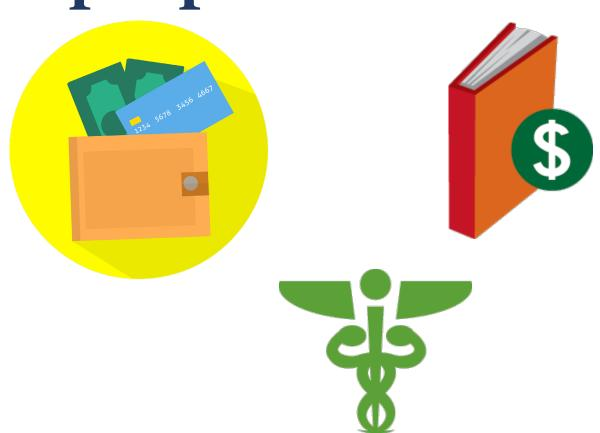
Select a SMART goal you want to achieve.

My SMART goal is		

Make an action plan for your SMART goal.

Steps List one specific step in each box for achieving your goal	Resources I need This can be things like tools, information, transportation, assistance, or money	Date to complete step	Who will I check in with? And how often will I check in?
1.			
2.			

Wrap-Up





My Plan

aka...assignment

- 1. Pull and review your credit report. Anything to dispute?
- 2. Identify how I will build my credit score.
- 3. Decide how much credit I can afford.
- 4.Write a SMART goal based on your findings







A GUIDE TO MONEY MANAGEMENT

Next class: Controlling Debt





Copyright 2022 Michigan State University. Michigan State University is an affirmative action/equal opportunity employer



Acknowledgments

DEVELOPMENT TEAM—2017-2022

Brenda Long, Senior Extension Educator, Michigan State University Extension

Erica Tobe, Extension Specialist, Michigan State University Extension

Carol Janney, Health Researcher, Michigan State University

Teagen Lefere, Program Instructor, Michigan State University Extension

FUNDING CREDITS:

Michigan State University Science and Society at State Grant

Greenville Area Community Foundation Grant Midland Area Community Foundation Grant

PRODUCTION 2021:

Patricia Adams, Editor, Michigan State University Extension

Laryssa Green, Graphic Designer, Michigan State University Extension

PEER REVIEWERS

Jinnifer Ortquist, Senior Extension Educator, Michigan State University Extension

Beth Martinez, Extension Educator, Michigan State University Extension